

Annual Report of Certain Financial and Local Debt Information

Fiscal Year Ended June 30, 2023

☑ Denotes Required Information Pursuant to Local Government Code, Section 140.008



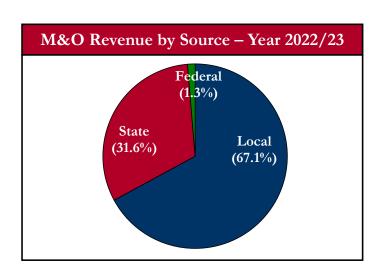
☑ Overview of Certain Financial/Bond Ratings

- Overview: Tomball Independent School District (the "District") has been assigned the following independent financial/bond ratings that indicate the relative strength of the District's financial and debt management:
 - School Financial Integrity Rating System of Texas ("FIRST"): Pursuant to Subchapter D, Chapter 39 of the Texas Education Code, the State annually deploys a financial accountability rating system to distinguish the level of a school district's financial performance based upon certain uniform criteria.
 - ✓ Based on data for year 2021/22, the District was assigned a 2022/23 FIRST Rating of "A=Superior" and the District's score was 98 out of a possible 100 points.
 - Credit Ratings: The District also maintains independent ratings from certain nationally recognized credit rating agencies, such as Moody's Investors Service, S&P Global Ratings and Fitch Ratings, Inc., that evaluate the District's financial strength and its ability to pay its existing bonds.
 - ✓ Moody's Investors Service: Assigns a "Aa1" credit rating to the District, defined as "Judged to be of high quality and are subject to very low credit risk."
 - **S&P Global Ratings:** Assigns a "AA+" credit rating to the District, defined as "Having a very strong capacity to meet its financial commitments. It differs from the highest-rating only to a small degree."
 - Fitch Ratings, Inc.: Assigns a "AA" credit rating to the District, defined as "Very high quality. A "AA" rating denotes expectations of very low default risk, very strong capacity for payment of financial commitments, and not significantly vulnerable to foreseeable events."



Overview of State Funding System

- State Funding System Where Do the District's Revenues Come From: Tomball ISD is legally required to operate pursuant to the requirements of the Texas Education Code. In particular, the Texas Education Code determines the District's ability to generate local tax revenues for maintenance & operation purposes and for the repayment of voter-approved bonds. In this regard, the District annually sets two (2) separate tax rates that are levied upon its certified taxable value that is independently determined by the Harris County Appraisal District and the Montgomery Central Appraisal District:
 - Maintenance & Operations ("M&O") Tax Rate: To provide funds for the "day to day" operational expenses of the District, including instructional programs, teacher salaries, instructional supplies, security, student transportation, extracurricular activities, utilities, facility infrastructure/maintenance, etc.
 - The District's annual funds for maintenance & operation purposes primarily consist of a combination of State funding and local M&O taxes. In general, the dollar amount of each component is determined by the District's "Equalized Wealth per Student" (i.e. taxable value / weighted average daily attendance) as set by the State. For year 2022/23, the District's sources for M&O revenues are summarized to the right.



✓ The District's M&O tax rate is subject to compression pursuant to House Bill 3 that was enacted during the 2019 legislative session.



☑ Overview of State Funding System

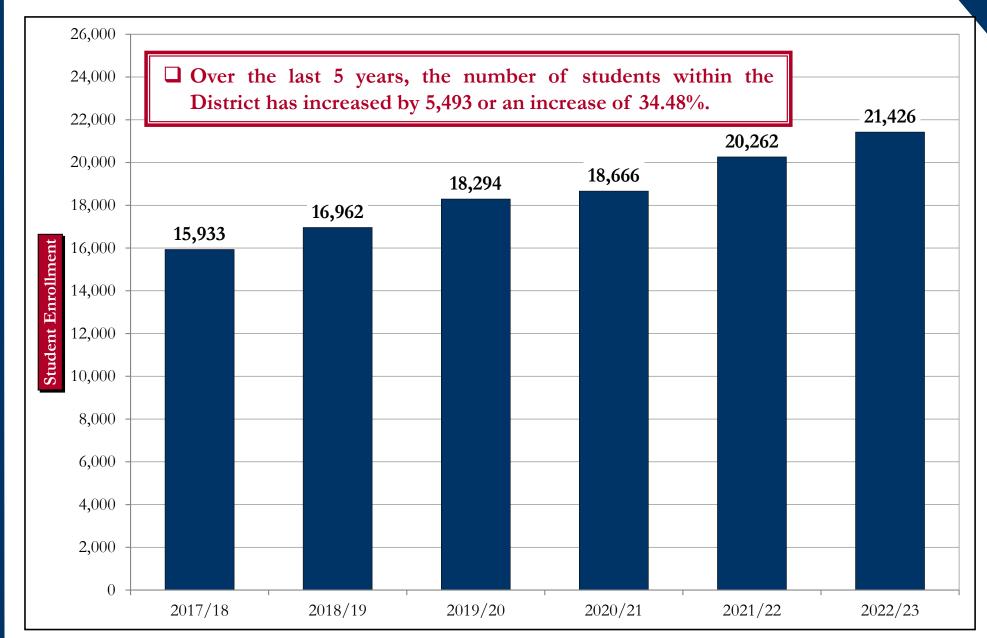
Interest & Sinking Fund ("I&S") Tax Rate: To provide funds to pay the principal and interest on bonds approved by a majority of voters for capital improvements. The following summarizes the District's bond programs approved by voters since 2000:

District's Historical Bond Elections Approved By Voters								
			Dollar Amount					
		Student		Remaining				
Election Date	Purpose	Enrollment	Election Amount	To Be Issued				
September 16, 2000	School Building	7,303	\$98,400,000	\$0				
May 12, 2007	School Building	9,124	\$198,000,000	\$0				
May 11, 2013	School Building & Technology	11,772	\$160,000,000	\$0				
November 7, 2017	School Building	14,932	\$275,000,000	\$0				
November 2, 2021	School Building & Technology	18,666	\$494,460,000	\$94,460,000				
Total Dollar	\$94,460,000							

✓ The District anticipates issuing approximately \$94,460,000 Unlimited Tax School Building Bonds, Series 2024 in April 2024 from the November 2, 2021 Bond Election.

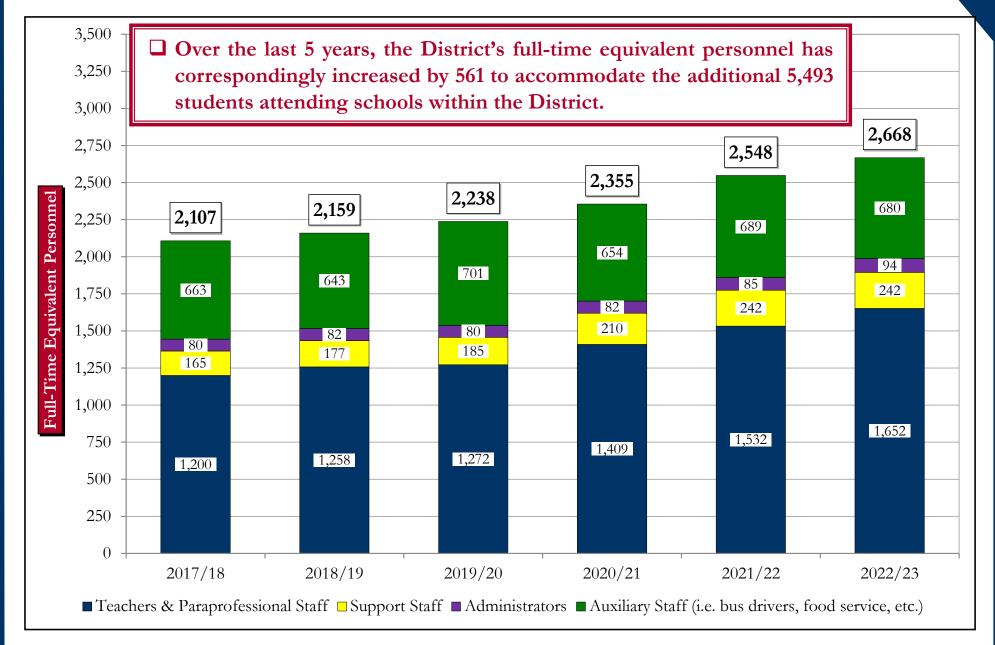


Historical Student Enrollment



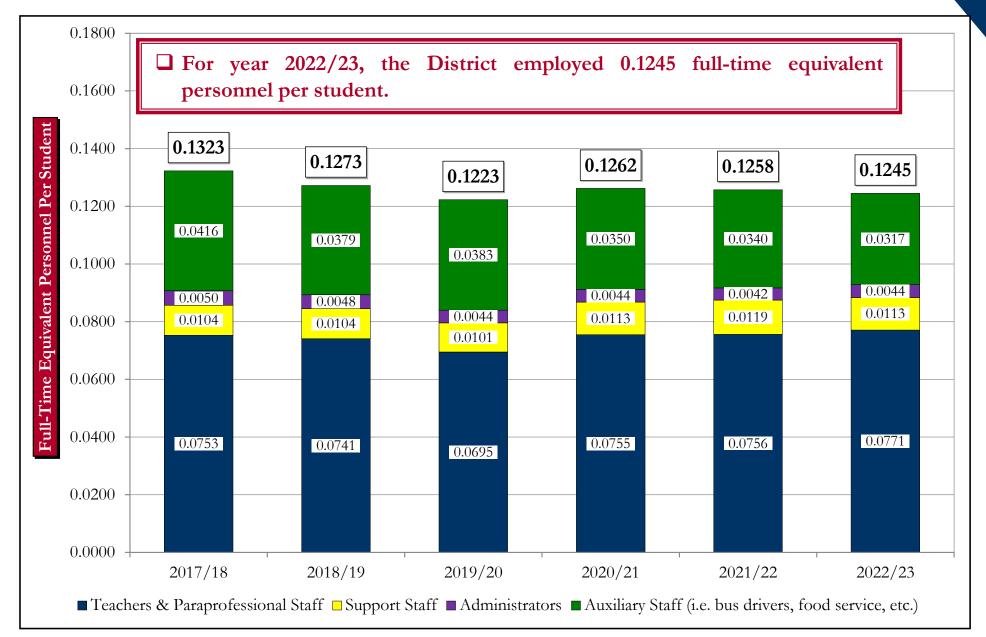


Full-Time Equivalent Personnel



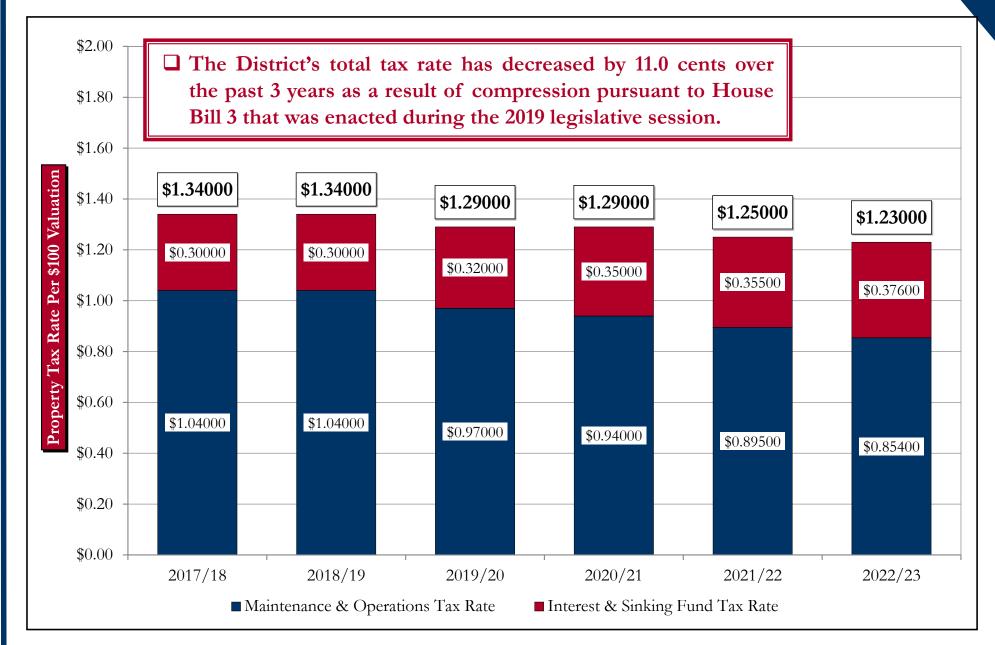


Full-Time Equivalent Personnel Per Student



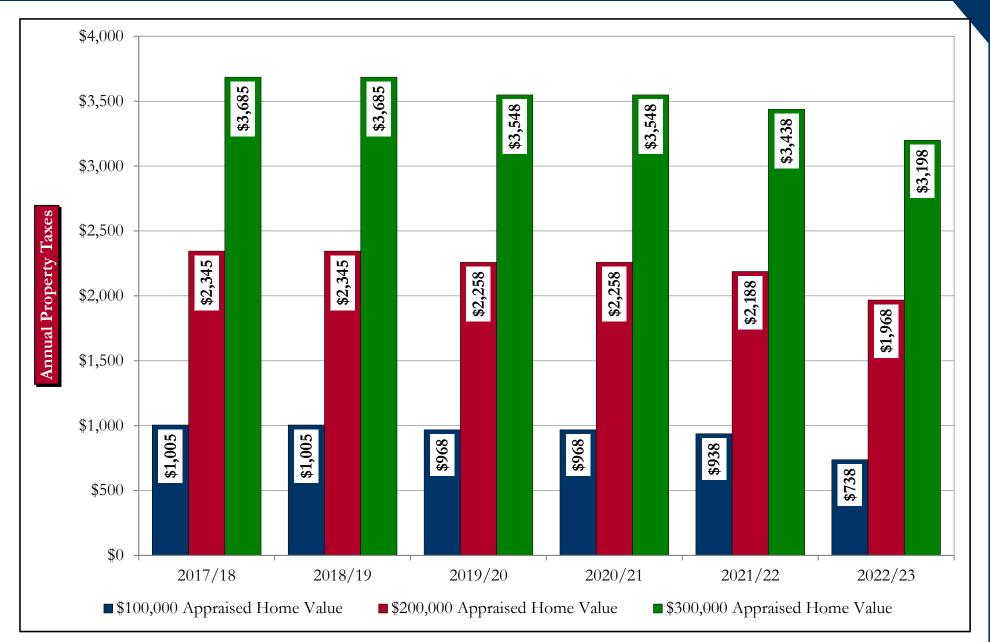


Historical Tax Rates



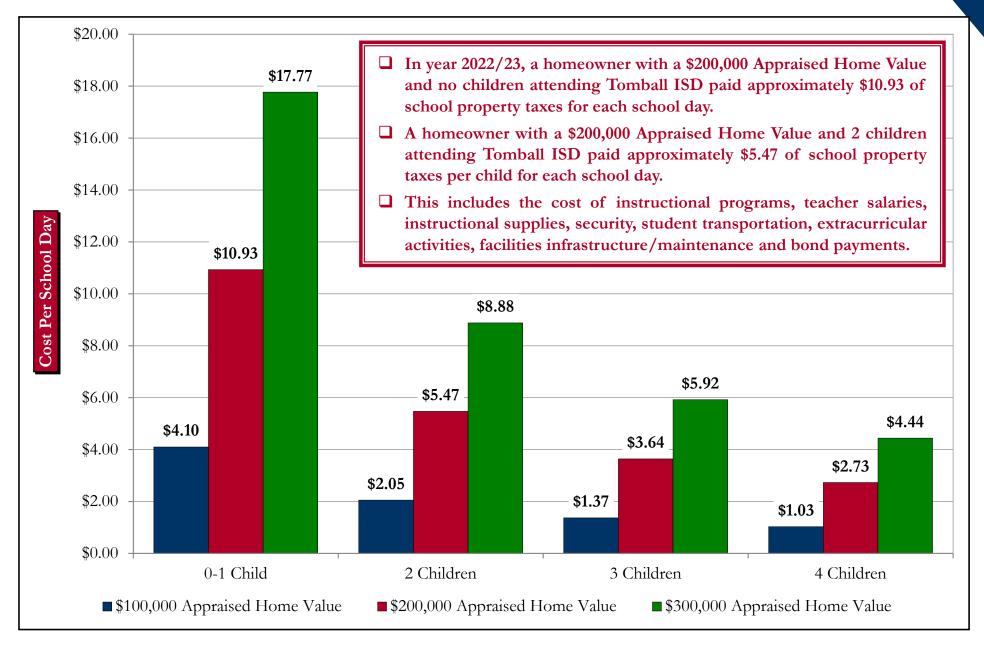


Historical Total Property Taxes For Maintenance and Operations and Voter-Approved Bonds—For Various Appraised Home Values





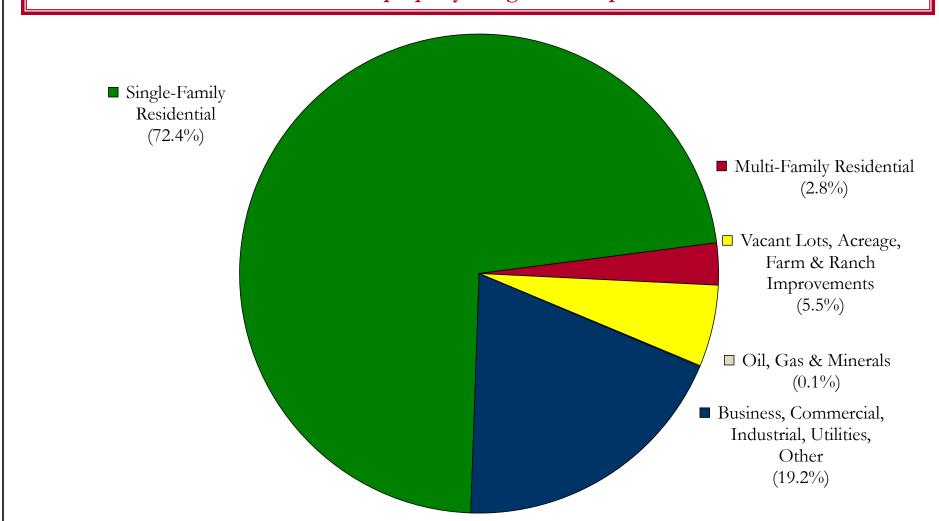
Summary of Property Tax Cost Per School Day – For Various Appraised Home Values – Year 2022/23





Composition of Total Assessed Valuation – Year 2022/23

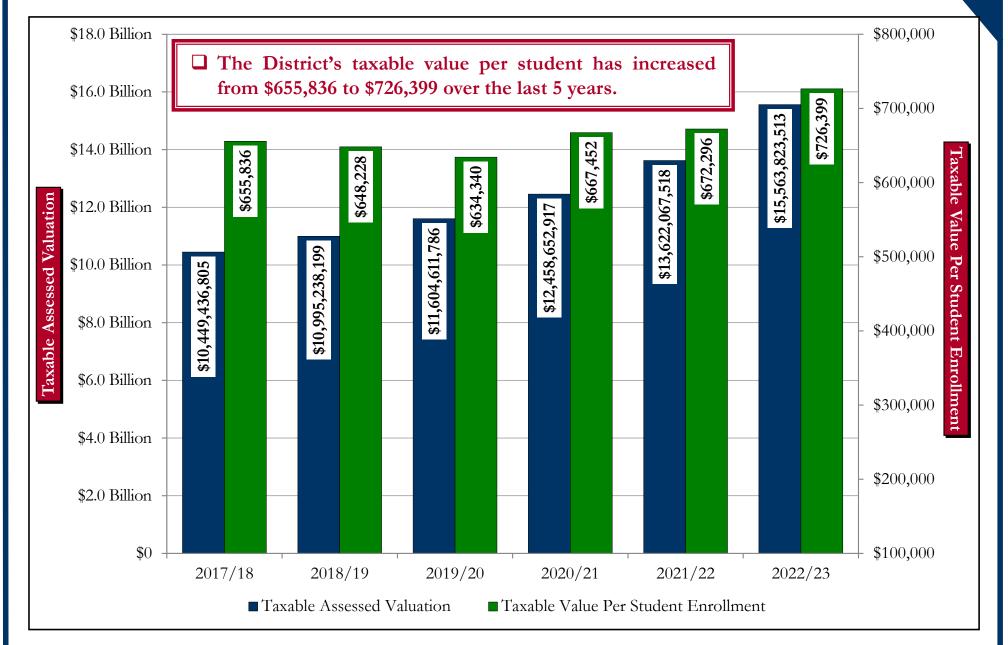
☐ For year 2022/23, Single-Family Residential properties comprised 72.4% of the District's total assessed valuation and other property categories comprised 27.6%.



Source: Texas Comptroller.



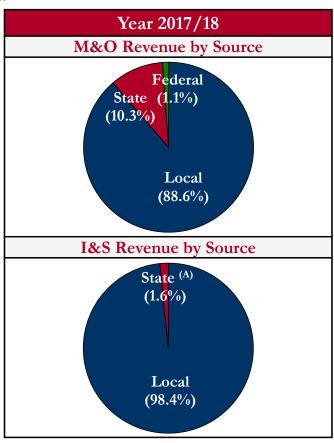
Historical Taxable Assessed Valuation and Taxable Value Per Student Enrollment

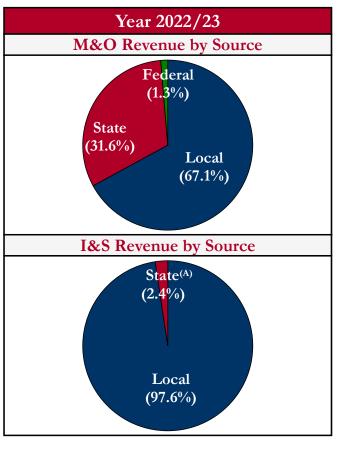




General Fund and Debt Service Fund – Revenue By Source

- The State funding system is structured to provide the District with an "equalized" dollar amount per student. The revenue sources for maintenance and operations and repayment of bonds is summarized below.
- The District does not receive any facilities funding from the State for the payment of voter-approved bonds.

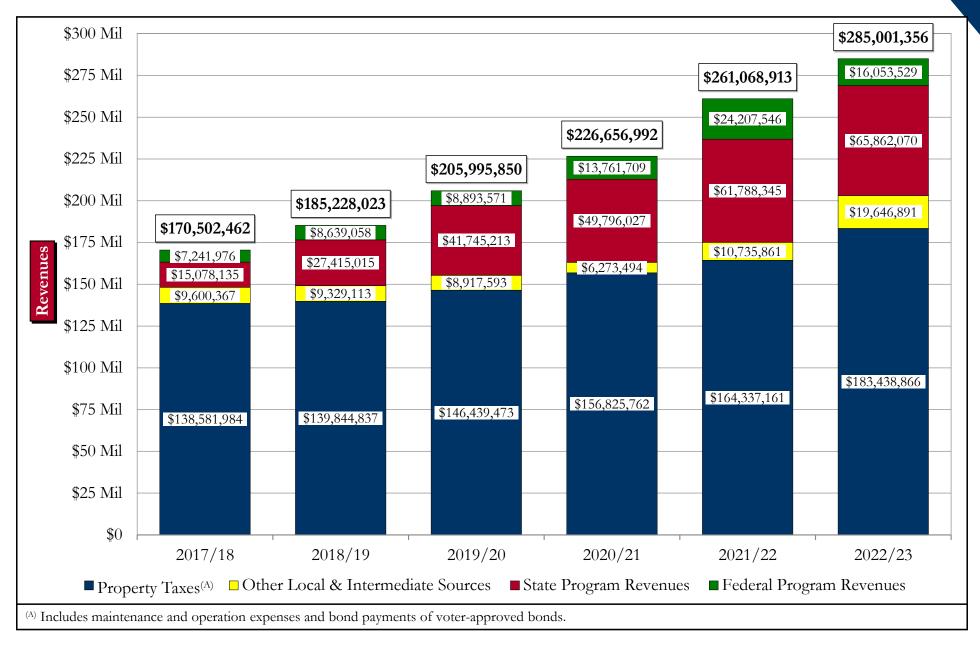




⁽A) Represents payment from State received for lost tax revenues resulting from increase of residential homestead exemption in year 2015/16.



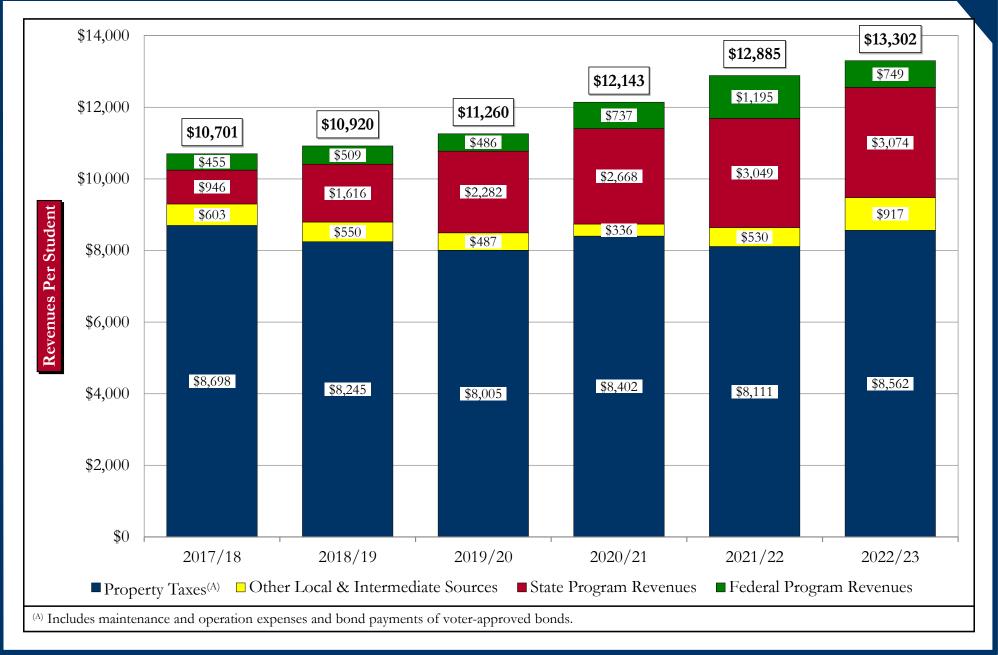
Total Revenues (All Governmental Funds*) By Source



^{*}Excludes Capital Projects Fund. Source: District's Audited Financial Statements and District records.



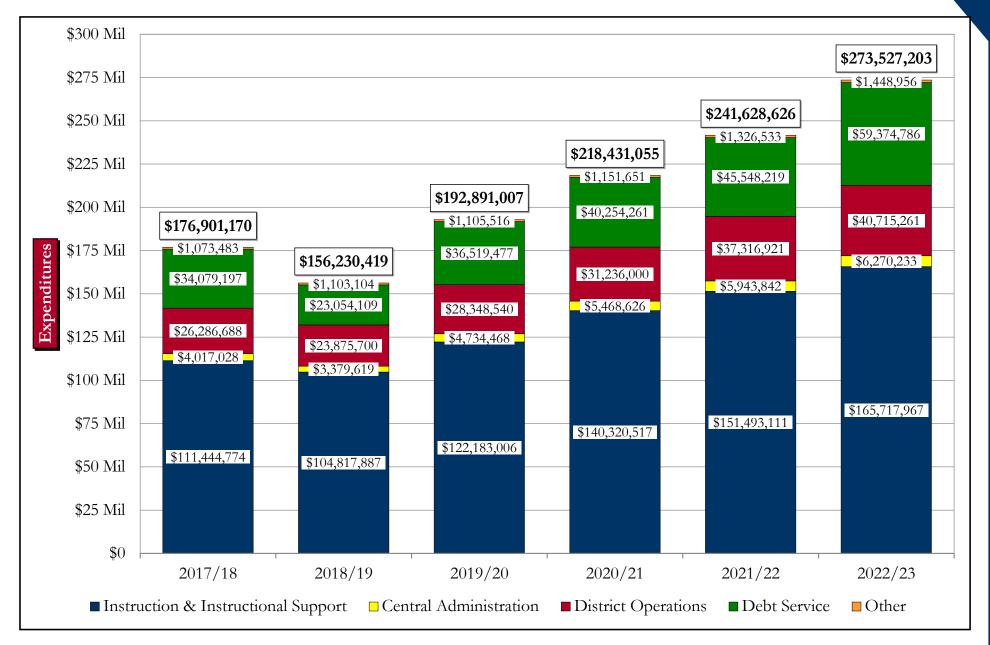
Total Revenues (All Governmental Funds*) Per Student



^{*}Excludes Capital Projects Fund. Source: District's Audited Financial Statements, Texas Education Agency - PEIMS and District records.

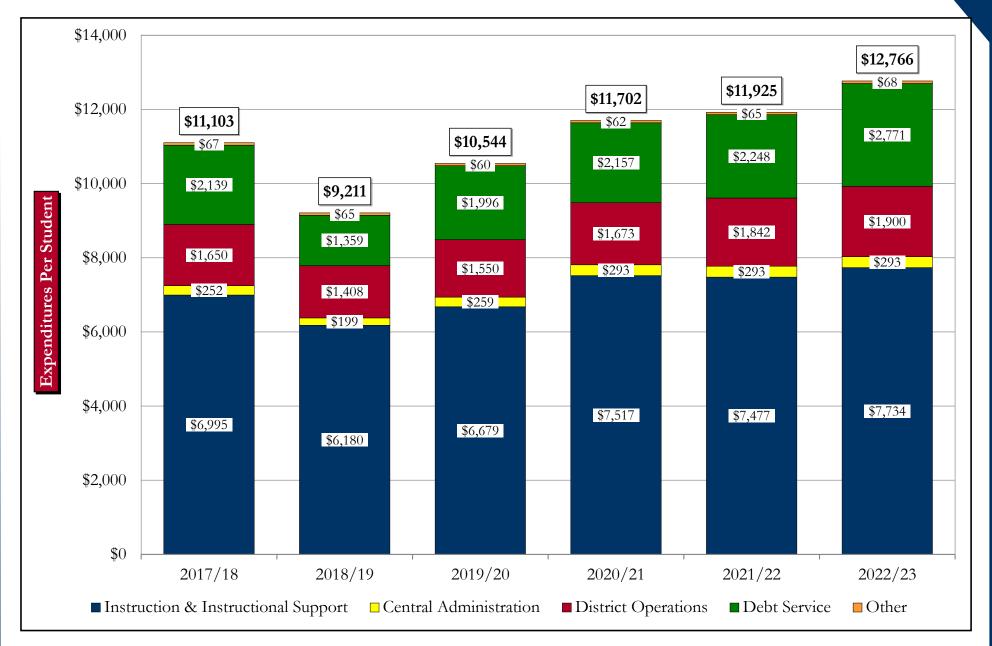


Total Expenditures (All Governmental Funds*) By Source



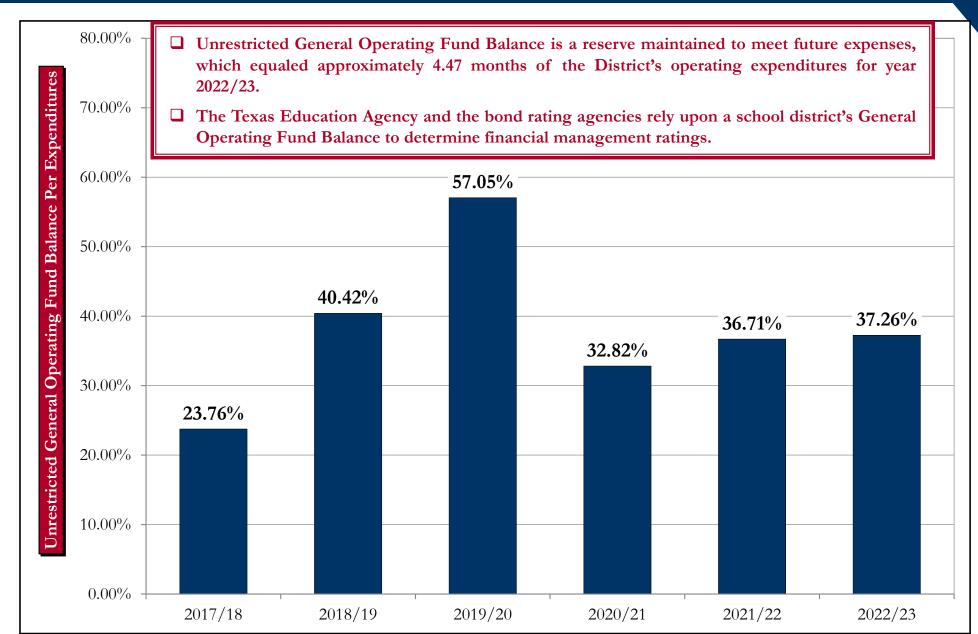


Total Expenditures (All Governmental Funds*) Per Student





Unrestricted General Operating Fund Balance as a Percentage of General Operating Expenditures

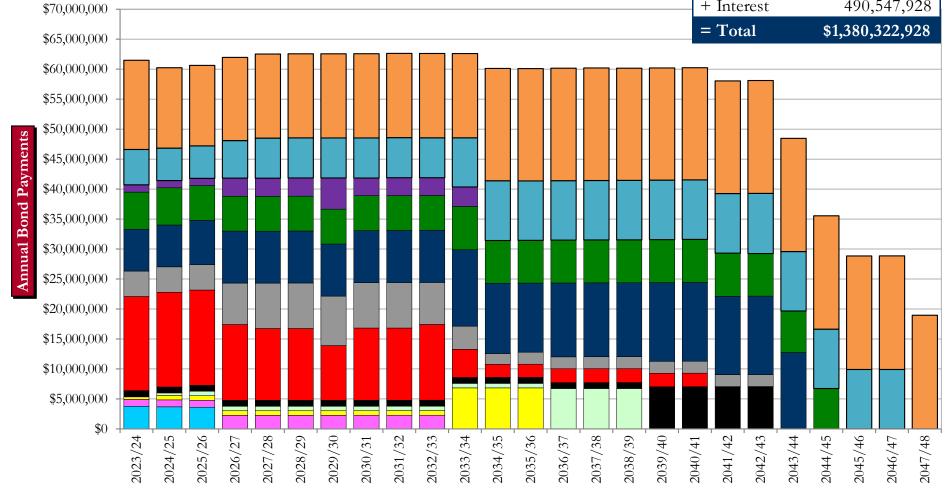




✓ Unlimited Tax Debt Service By Series – Existing Bonds Approved By Voters





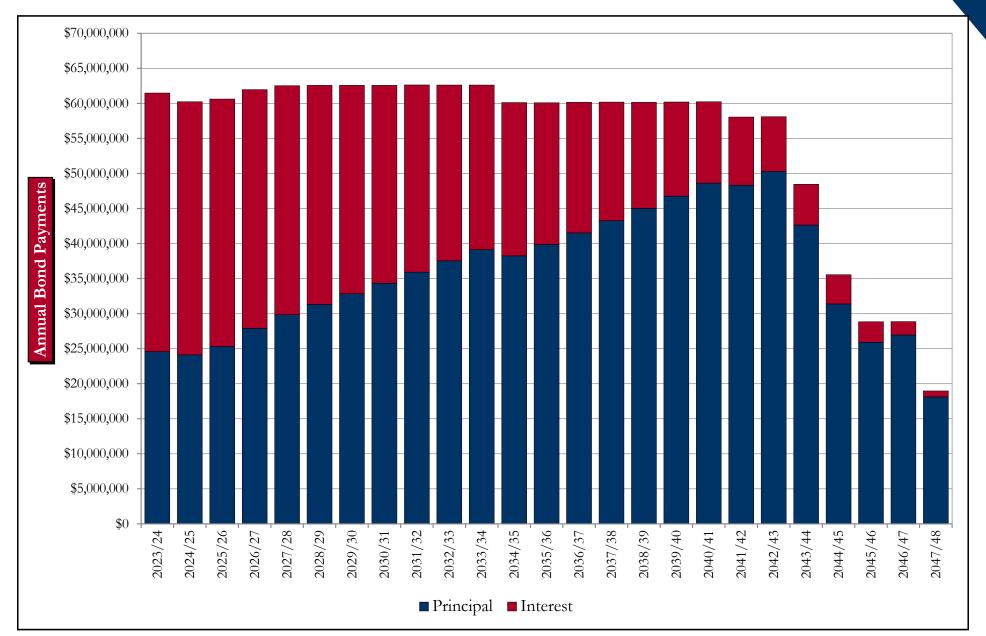


- Unlimited Tax Schoolhouse Adj. Rate Bonds, Series 2002B
- □ Variable Rate Unlimited Tax School Building Bonds, Series 2014B-1
- Variable Rate Unlimited Tax School Building Bonds, Series 2014B-3
- Unlimited Tax School Building & Refunding Bonds, Series 2016
- Unlimited Tax School Building Bonds, Series 2020
- Unlimited Tax School Building Bonds, Series 2022

- Unlimited Tax School Building Bonds, Series 2014A
- □ Variable Rate Unlimited Tax School Building Bonds, Series 2014B-2
- Unlimited Tax School Building & Refunding Bonds, Series 2015
- Unlimited Tax School Building Bonds, Series 2018
- Unlimited Tax Refunding Bonds, Series 2020A
- Unlimited Tax School Building Bonds, Series 2023



✓ Unlimited Tax Debt Service By Principal and Interest – Existing Bonds Approved By Voters





Savings from District's Recent Bond Refunding Programs to Lower Interest Costs

Tomball ISD has implemented 7 bond refunding programs and prepaid \$6.150 million of existing bonds to reduce the cost of voter-approved bonds – Which have generated more than \$45.657 million of savings for District taxpayers in recent years.

Summary of Interest Cost Savings – Bond Refunding Programs / Prepayment of Bonds

	Principal Amount					
Issue / Description	Series Refunded		Refunded		Total Savings	
Unlimited Tax School Building & Refunding Bonds, Series 2008	2001A	\$	29,210,000	\$	1,914,698	
Unlimited Tax Refunding Bonds, Series 2010	1999		17,570,000		2,438,901	
Unlimited Tax Refunding Bonds, Series 2010B	2001A		17,185,000		1,899,520	
Unlimited Tax Refunding Bonds, Series 2011	2002A		4,720,000		355,704	
Unlimited Tax School Building & Refunding Bonds, Series 2015	2001B, 2007, 2008, 2009		109,520,000		15,262,451	
Unlimited Tax School Building & Refunding Bonds, Series 2016	2007, 2008, 2009, 2010A		73,020,000		11,524,144	
Prepayment of Bonds (February 15, 2017)	2008		1,500,000		120,000	
Unlimited Tax Refunding Bonds, Series 2020A	2010A, 2010B, 2011		33,515,000		7,825,210	
Prepayment of Bonds (January 31, 2023)	2015		4,650,000		4,316,860	
Totals		\$	290,890,000	\$	45,657,488	

Source: District records.

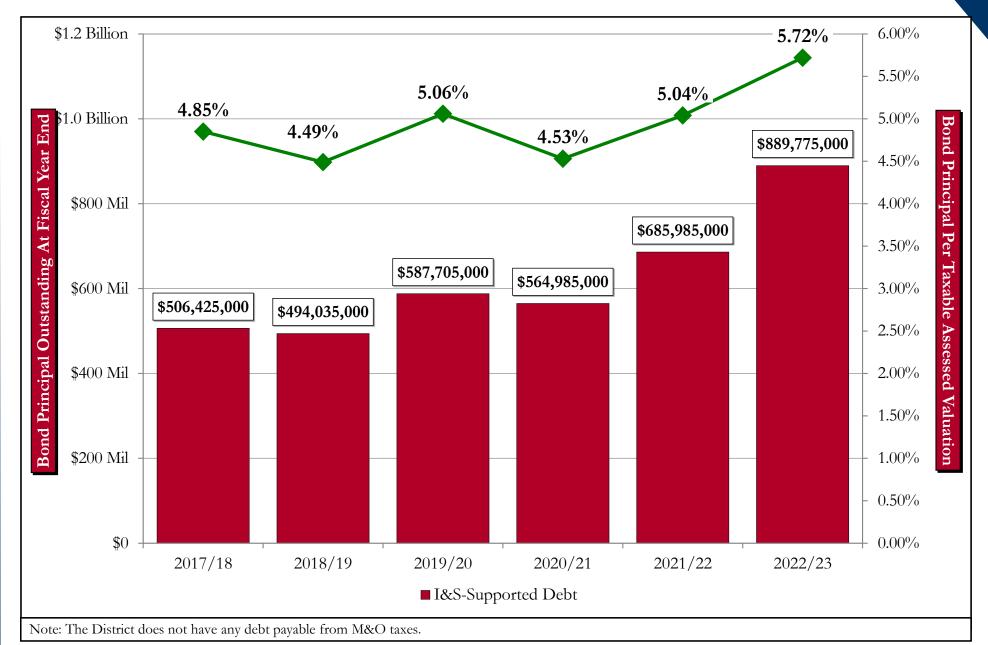


☑ Summary of Unlimited Tax Debt Outstanding By Series – As of Fiscal Year Ended June 30, 2023

No	Issue Description	Purpose	Original Principal Amount	Outstanding Principal	Total Outstanding Debt Service	Outstanding Principal Per Capita	Outstanding Debt Service Per Capita	Final Maturity Date	Total Proceeds Received	Spent Proceeds	Unspent Proceeds
	Unlimited Tax Schoolhouse Adj. Rate Bonds, Series 2002B	Capital Improvements & Refunding at a lower interest rate, etc.	\$19,650,000.00	\$10,180,000.00	\$11,055,136.50	_	\$102.51	02/15/2026	\$19,650,000.00	\$19,650,000.00	\$0.00
2	Unlimited Tax School Building Bonds, Series 2014A	Capital Improvements	\$17,775,000.00	\$14,490,000.00	\$19,347,900.00	\$134.36	\$179.40	02/15/2033	\$20,113,198.75	\$20,113,198.75	\$0.00
3	Variable Rate Unlimited Tax School Building Bonds, Series 2014B-1	Capital Improvements	\$18,980,000.00	\$18,980,000.00	\$27,773,705.00	\$175.99	\$257.53	02/15/2036	\$20,087,124.30	\$20,087,124.30	\$0.00
4	Variable Rate Unlimited Tax School Building Bonds, Series 2014B-2	Capital Improvements	\$18,690,000.00	\$18,690,000.00	\$28,875,291.00	\$173.30	\$267.75	02/15/2039	\$20,086,724.27	\$20,086,724.27	\$0.00
5	Variable Rate Unlimited Tax School Building Bonds, Series 2014B-3	Capital Improvements	\$25,650,000.00	\$25,650,000.00	\$44,087,250.02	\$237.84	\$408.80	02/15/2043	\$26,451,847.23	\$26,451,847.23	\$0.00
6	Unlimited Tax School Building & Refunding Bonds, Series 2015	Capital Improvements & Refunding at a lower interest rate, etc.	\$137,450,000.00	\$115,580,000.00	\$150,468,450.00	\$1,071.72	\$1,395.23	02/15/2043	\$159,039,931.30	\$159,039,931.30	\$0.00
7	Unlimited Tax School Building & Refunding Bonds, Series 2016	Capital Improvements & Refunding at a lower interest rate, etc.	\$99,645,000.00	\$65,130,000.00	\$86,676,275.00	\$603.92	\$803.71	02/15/2043	\$110,523,995.69	\$110,523,995.69	\$0.00
8	Unlimited Tax School Building Bonds, Series 2018	Capital Improvements	\$133,405,000.00	\$131,015,000.00	\$220,272,200.00	\$1,214.85	\$2,042.49	02/15/2044	\$153,617,215.35	\$153,617,215.35	\$0.00
9	Unlimited Tax School Building Bonds, Series 2020	Capital Improvements	\$108,355,000.00	\$93,265,000.00	\$144,116,100.00	\$864.81	\$1,336.33	02/15/2045	\$125,333,160.67	\$125,333,160.67	\$19,314,518.89
10	Unlimited Tax Refunding Bonds, Series 2020A	Refunding at a lower interest rate, etc.	\$27,475,000.00	\$22,490,000.00	\$30,060,250.00	\$208.54	\$278.74	02/15/2034	\$33,739,241.80	\$33,739,241.80	\$0.00
11	Unlimited Tax School Building Bonds, Series 2022	Capital Improvements	\$141,925,000.00	\$140,325,000.00	\$200,462,857.50	\$1,301.17	\$1,858.81	02/15/2047	\$150,404,930.95	\$74,297,381.52	\$76,107,549.43
12	Unlimited Tax School Building Bonds, Series 2023	Capital Improvements	\$233,980,000.00	\$233,980,000.00	\$417,127,513.35	\$2,169.60	\$3,867.84	02/15/2048	\$256,335,267.30	\$6,335,267.30	\$250,000,000.00

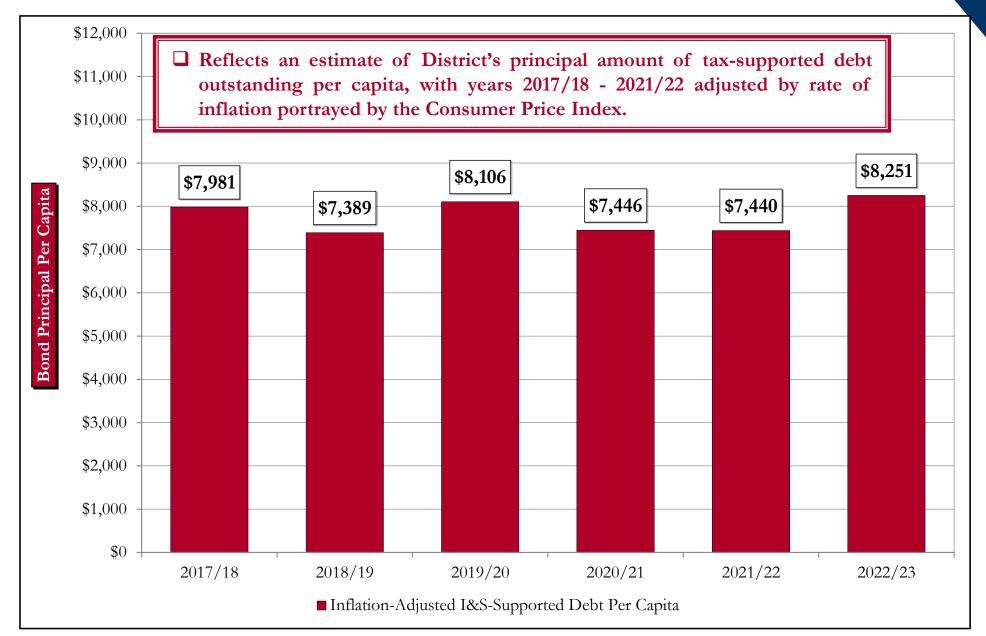


Tax-Supported Debt Obligations At Fiscal Year End and As a Percentage of Taxable Assessed Valuation



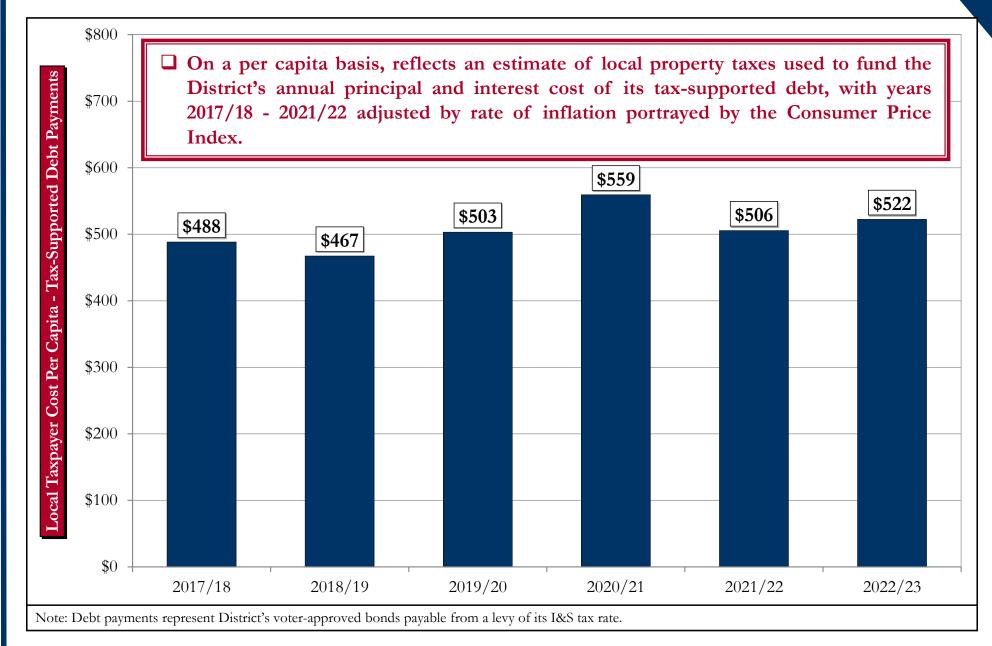


Inflation-Adjusted Tax-Supported Debt Per Capita





Inflation-Adjusted Tax-Supported Debt Cost Per Capita – Principal and Interest In Each of the Last 5 Years





☑ Contact Information and Links to Additional Resources

■ Main Office Contact Information:

Physical and Mailing Address: 310 South Cherry Street Tomball, Texas 77375

Phone: (281) 357-3100 Fax: (281) 357-3128

☐ For additional information regarding this report, please contact:

Mr. Zachery Boles

Chief Financial Officer

Phone: (281) 357-3100

Email: zacheryboles@tomballisd.net

☐ Links to Additional Resources:

https://www.comptroller.texas.gov/transparency/local/debt/isds.php

http://www.brb.state.tx.us/local_debt_search.aspx